Global Equity Index Fund ($)

GinsGlobal Index Funds

30 April 2014

Product Description

The Index seeks to provide a return on investment that tracks, as consistently as possible, international equity markets, as measured by the MSCI World index.

Sector Allocation

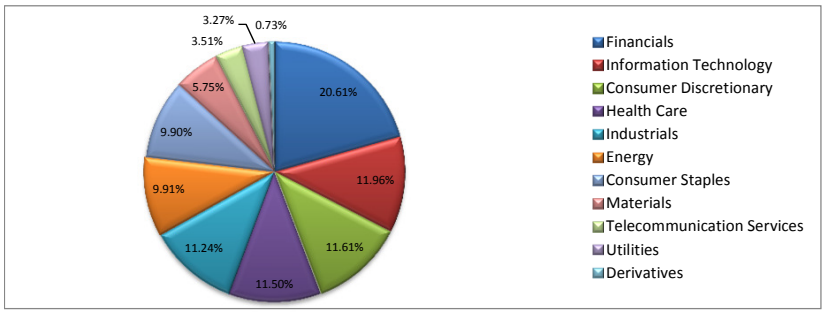

Country Allocation

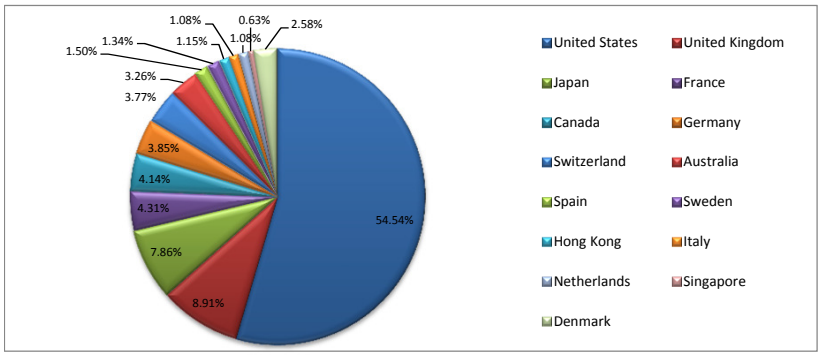

Product Performance

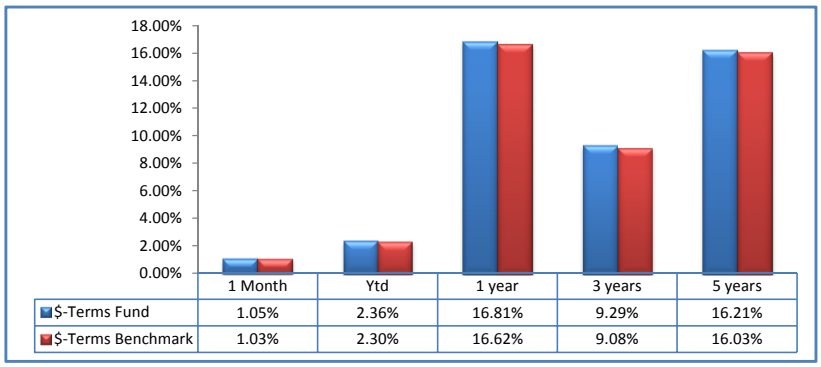

	1 Month	Ytd	1 year	3 years	5 years
$-Terms Fund	1.05%	2.36%	16.81%	9.29%	16.21%
$-Terms Benchmark	1.03%	2.30%	16.62%	9.08%	16.03%

Performance is gross of fees and annualized over more than 1 year.

Key Facts

Instit ISIN Code	MU0187S00015
Retail ISIN Code	MU0187S00189
Instit Bloomberg Ticker	GGGLBEI MP
Retail Bloomberg Ticker	GGGLBEQ MP
Fund Type	Global Equity Index Fund Sub Fund of the GinsGlobal Index Funds (Mauritius) Limited Fund Scheme
Fund Structure	FSC and FSB approved
Classification	International Equities
Investment Zone	Worldwide
Benchmark Index	MSCI World
Investment Time Frame	3 years minimum recommended
Currency	US Dollar
Min Investment	USD 1,500
Management Approach	Index
Pricing Frequency	Daily
SEDOL	B7V3KZ1 MP
Launch Date	28 Feb 2002
Trading Details	Daily
Fund Rating	Standard & Poors Star ranking: *** Category: Actions Internationales
Risk	1 2 3 **4** 5

Characteristics		
	Annual Dividend Yield (Trailing 12 Mo)	2.5%
	Estimated 3-5 Year EPS Growth	11.41
	Price/Book Ratio	2.08
	Price/Cash Flow (wtg harmonic avg)	9.57
	Price/Earnings Ratio (Forward 12 Mo)	15.38
	Return on Equity (5 year average)	16.13
	Total Number of Holdings (Equity)	1,619.00
	Weighted Average Market Cap ($M)	84,478.70

Risk Statistics		
	Composite Standard Deviation	13.7
	Beta	1
	Tracking Error	0.07

Top Ten Holdings

Apple Inc	1.64%
Exxon Mobil Corp	1.38%
Microsoft Corp	0.99%
Johnson & Johnson	0.88%
General Electric Co	0.84%
Nestle Sa-Reg	0.77%
Wells Fargo & Co	0.76%
Chevron Corp	0.74%
Procter & Gamble Co/The	0.69%
Jpmorgan Chase & Co	0.64%

For more information on our range of offshore funds connect to our website: www.ginsglobal.com or call us on +27 11 883 9862.

Risk factors you should consider before making an investment:

Past performance is not indicative of future performance and there is no guarantee that this investment will make profits, in fact losses can incur and an investor may not get back their original capital amount.

All the information contained in this document is believed to be reliable but may be inaccurate or incomplete . A full explanation of the characteristics of the investment is given in the prospectus. Any opinions stated are honestly held but are not guaranteed and should not be relied upon

Statutory Disclosure and General terms & Conditions

Collective Investment Schemes in Securities are generally medium to long term investments. The value of participatory interests may go down as well as up and past performance is not necessarily a guide to the future. Participatory interest prices are calculated on a net asset value basis, which is the total value of all assets in the Portfolio including any income accrual, interest and dividends and less any permissible deductions from the Portfolio divided by the number of participatory interests in issue. Permissible charges include STT, auditors fees, bank charges , trustees/ custodian fees and the service charge levied by GinsGlobal (" the Manager"). Currently these permissible charges costs add 0.08 to the TER of the portfolio. Where anti- dilution entrance and exit levies are applicable to the portfolio, these are levied against the participatory interests of the investor prior to investment and redemption. The portfolios are traded at ruling prices and can not engage in borrowing and scrip lending. A schedule of all fees and charges and maximum commissions is available on request from the Manager. Commission and incentives may be paid and if so, would be included in the overall costs.

Forward pricing is used and funds are valued on a daily basis by no later than 17h00. Figures quoted are from GinsGlobal Index Funds using NAV-NAV prices, with income and dividend distributions reinvested in the Portfolio. Performance is quoted in US dollars or Euro terms, depending on the denomination of the Fund. Fluctuations or movements in exchange rates may cause the value of underlying international investments to go up or down. A prospectus is available on request from www.ginsglobal.com. The Manager is a member of the Association for Savings & Investment of South Africa (ASISA)

Highlights: The Total Expense Ratio (TER) for this class of portfolio is indicated on the website www.ginsglobal.com. Each TER is the annualized percent of the average Net Asset Value of the portfolio incurred as charges, levies and fees. A higher TER does not imply a poor return, nor does a low TER imply a good return. The current TER cannot be regarded as an indication of future TERs.